

Renault MASTER

Practical, tough and versatile







Renault Master: Practical, tough and versatile

The Master Van has been specifically designed to adapt to your most demanding requirements. With load volumes of up to 17m³ and payloads of up to 1,610kg on our 3.5T versions (2,122kg on 4.5T versions), the Master helps you make efficient use of space. From Tippers to Lutons we offer a wide range of factory conversions to fit your needs! Our Platform and Chassis Cab versions offer you versatility as they can be converted into a vast array of products: from motorhomes to curtainsiders and even horseboxes. To complete, the Master aims to make your working day easier and safer with ESC (Electronic Stability Control) standard on all versions.





Versatile



Panel and Crew Vans

Available to choose from 4 wheelbase lengths and 3 roof heights on Panel Vans. Need to get tools and a team to the site? The Crew Van has seating for 7 and can still carry the tools you need for the job.



Conversions

A comprehensive range of factory converted products are available to order directly from our dealer network as a 'one stop shop'.



Passenger

With seating for up to 17 people the Master Passenger is the ultimate way to transport clients, employees or the family.



New Master Z.E.

It's time to enjoy the pleasure of owning an Electric Master. All the main features from its diesel versions, but with lower running costs and a quieter ride with a 100% electric power unit.

		Short Wheel Base (Low Roof/Medium Roof)	Medium Wheel Base (Medium Roof/High Roof)	Long Wheel Base (Medium Roof/High Roof)	Crew Van (MWB/LWB)
Load Volume (m³)		8.0 / 9.0	10.8 / 12.3	13.0 / 14.8	6.9 / 9.0
Load Length (mm)		2,583	3,083	3,733	2,175 / 2,825
Load Height (mm)		1,700 / 1,894	1,894 / 2,144	1,894 / 2,144	1,894
Wheelbase (mm)		3,182	3,682	4,332	3,682 / 4,332
Payload (kg) (Electric)	G.	907 (1,100) – 1,610 (1,128)	1,320 (1,056) – 1,529	1,436 (975) – 1,485	1,289 – 1,370
Trim levels	<u>[4]</u>	Business, Business+	Business, Business+, Premier Edition	Business, Business+, Premier Edition	Business, Business+
Engines		110hp, 130hp, 170hp, Z.E.	110hp, 130hp, 145hp, 170hp, Z.E.	110hp, 130hp, 145hp, 170hp, Z.E.	130hp, 145hp

Twin Turbo: doubly effective

With Twin Turbo technology, the Euro 6 ENERGY engines (dCi 145, dCi 165 and dCi 170) offer more power than their Euro 5 equivalents.

"Twin Turbo" technology

The ENERGY variants of the 2.3 Litre Master include twin turbo technology which enables you to combine torque at low speeds and high power to improve your driving pleasure. Your ENERGY engine includes 2 sequential turbochargers:

- Your first low inertia turbo give you high torque from low speeds giving you greater responsiveness when pulling away from a stationary position.
- At higher speeds the second inertia takes over allowing you to call on more power without running out of steam which gives you a smooth and steady acceleration.

This system means your engine is always operating in its optimal yield bracket providing benefits for CO_2 emissions and efficiency.





Renault Sport Formula One Team™

Allow the technology that powers the Renault Sport Formula One Team™ to power your business!



EURO 6 and AdBlue®

All our engines are Euro 6 compliant ensuring you take advantage of the latest engine technology. The Master engines also feature an upgraded SCR (Selective Catalytic Reduction) system which, when coupled with AdBlue®, cuts harmful Nitrous Oxides (NOx) emissions by over half!* AdBlue® is a clear, non-toxic and non-flammable water-based liquid which is added to the engine, meaning you still receive the maximum efficiency while reducing harmful pollutants.

Your comfortable workspace

The Renault Master has been developed to meet the needs of professionals like you! Whether its your ergonomic adjustable driver's position or your pivoting seatback table⁽¹⁾ in the central front passenger seat with plenty of storage space, we at Renault have engineered the Master to ensure you have everything you need close at hand! With our on-board infotainment including our DAB radio with Bluetooth[®]* and AUX or even our R-Link Multimedia system⁽²⁾ we keep you entertained whatever your journey. With our vast range of configurations you're sure to find the Master that suits you!



Giving you assistance and control

Here at Renault, nothing is more important to us than your safety which is why our range of driving assistance systems is more innovative than ever and come as standard on all our vans! From Hill Start Assist to Grip Xtend to ESC (Electronic Stability Control) we are here to help you navigate over a variety of driving scenarios. In addition, our newly introduced Power Traction will assist your van on maintaining traction when driving on slippery surfaces, increasing protection on both you and your load!

For our larger vans (over 4.5T) we've added our Lane Departure Warning system as standard – so if you're straying out of the white lines without indicating we've got a buzzer to remind you to stay safe and in your lane! Plus, we introduce you our new Active Emergency Braking System (AEBS) system exclusively for vehicle over 3.5Ts.

Trailer Swing Assist

If your trailer starts swaying we've got you covered – our system works with ESC and brakes, reducing power and torque until it stops swinging



Electronic Stability Control

Helps keep you stable in the Master, even when faced with extreme driving conditions

Rear Parking Sensors⁽¹⁾

Parking made all that bit easier with sensors alerting you when you're getting close to what's behind you

Grip Xtend

Helping you navigate over loose surfaces at the push of a button

Hill Start Assist


No more tricky hill starts as your van will hold you for a couple of seconds to ensure you have time to pull away in gear

16" Steel wheels
with large stylers(1)

Check the next page for even more impressive assistance features

Active Emergency Braking System

Here at Renault Pro+, we strive to ensure your security. That is why we now deliver your van with the latest Active Emergency Braking System (AEBS). With radars integrated in the front bumper of the vehicle, AEBS measures the distance between your van and the vehicle in front of you, emitting visual and sound alerts to warn you if you're getting too close to the vehicle in front. In addition, this system is automatically switched on every time you start your vehicle, and comes as standard on all our 4.5T Master Vans and our 17 seat Master Passenger, improving your safety and the safety of your passengers!



Only available on vehicles over 3.5T Gross Vehicle Weight

Getting you through the toughest conditions

4X4 (option on selected RWD vans)

Be it snow, mud or torrential rain, our Master Van is designed to take it all while keeping you comfortable in your seat. With the new 4x4 system available on selected versions of our RWD vans, we now give you the option of choosing a fully mechanical 4x4 system from our partners at Oberaigner that coupled with underbody protection and mud and snow tyres allows the Master to go where you need it to go.

Power Traction (option on 3.5T FWD vans)

In addition to the full 4x4 system, we now offer you the option of including Power Traction into your van. Featuring a mechanical Limited Slip Differential (LSD) diverting up to 75% drive power to the wheel with the greatest traction. This is coupled with underbody protection, raised ground clearance and mud and snow tyres all from our partners at Poclain[©].



Master 4X4 is only available on 3.5T Chassis Cab Single Cab, Dropside Single Cab, Dropside Double Cab & Panel Vans. Must be ordered with a locking differential and is not available with MediaNav, Lane Departure Warning, Automatic High-Low Beam or 4.5T versions. Due to the weight of the 4x4 system selecting this option will reduce your payload.



Ready4Work by Sortimo



For professionals that need to store tools and equipment, the Ready4Work by Sortimo system arrives at your dealer fully fitted so you can get straight to work. The storage is designed specifically for Renault, so no drilling into the vehicle floor is required.



You can choose from a variety of options including having racking on either one side only or having racking on both sides. For full details of what is available, please refer to the LCV Accessories brochure. Designed to provide professionals with a durable racking system suitable for the storage of a wide range of tools, components and accessories.

Construction:

- All shelves are made of steel with a load capacity of 60 Kg each
- Aluminum uprights with integrated lashing system (Prosafe system)
- Ready4Work comes with a 9mm thick protective floor with integrated anchorage points
- The protective floor is resistant to soil and water, easy to clean, extremely scratch proof and impact-resistant
- Aluminum strips protect the door sills

Suggested packs:

- Suggestion A: Standard offside racking with safety floor (Offside racking in not compatible with right side loading door)
- Suggestion B: Basic racking on both sides with safety floor



Technology and innovation

MediaNav (optional)

Enjoy stress free travel with Renault MediaNav (optional). The touchscreen tablet allows you to access to an array for features including our navigation provided by Navteq[®] and a number of media sources such as DAB radio and hands free calls using Bluetooth[®] technology.







R&GO

Turn your smartphone or tablet into a touchscreen for your dashboard! R&GO includes a 3D navigation from CoPilot® and Eco driving score. Our Eco driving score includes a trip computer, a rev-counter and the ability to monitor your fuel consumption! Its free to download for compatible Android and iOS smartphones*





^{*}For compatible devices, please refer to https://www.renault.co.uk/services/multimedia/bluetooth-compatibility.html


R-Link (Optional)

Our 7" touchscreen multimedia system includes navigation with TomTom® maps (we even give you a 12 month TomTom® Live services subscription), DAB radio and your very own 'Eco Driving Coach' giving you handy tips to improve your driving style. With R-Link you also have the ability to download apps from the R-Link Store and can control the system from the screen steering wheel controls or even voice command!



Main menu with 6 icons

Discover the six available menus: navigation, multimedia, telephone, vehicle information, services and applications, system settings.



Reverse parking camera system (additional option)

Rear parking sensors with reverse parking camera, which displays the image on the navigation system screen alongside quidance aids.



Touchscreen navigation system

With TomTom® maps and a 12 months subscription to LIVE services from delivery.



■ US8 - The Piano Album

FM/AM/DAB tuner, you can also connect devices via USB, AUX sockets or Bluetooth®*.



Vehicle information

The fun "Eco Driving" coach gives you handy tips to improve your driving style and reduce your fuel consumption.



Voice control*

Set your destination, call a contact or launch an application, all hands free, with voice control.

^{*}For compatible devices, please refer to https://www.renault.co.uk/services/multimedia/bluetooth-compatibility.html
Connecting a mobile phone to use Bluetooth® should only be done when the car is parked safely. Use of the system should always be in accordance with the rules of The Highway Code. Drivers should only use the system when it is safe to do so.
Drivers should be aware of the potential for hands-free technology to distract attention from the road, which could impact on having full control of the vehicle

Optimal loading

Available in 4 lengths and 3 heights the Master can offer you load volumes from 8m³ to 22m³ and payloads of up to 2,122kg* (on rear-wheel drive 4.5T versions)



If it's load space you're after, then the Renault Master is the vehicle for you! Whether you're choosing the front-wheel drive version (with load lengths up to 3,733mm and volumes up to 14.8m³) or rear-wheel driver versions (load lengths up to 4,383mm and volumes up to 17m³) we've engineered the Master to fulfil your needs. If you need more space, our off-the-shelf conversions can offer you a staggering load volume of up to 22m³!

Whatever your job, the Renault Master will always be up to it. Our LHL single rear-wheel drive versions are perfect for transport and with 17m³ of load volume its ideal for your distribution or express courier services. With its two leaf springs at the rear it combines comfort and loading capacity, delivering you ideal driving comfort for motorways and other long distance driving.

*L2H2 single front-wheel drive (10.8 m³). Image not to scale.



L4 single rear-wheel drive.

L2 single front-wheel drive.

Euro-pallets welcome.

With the Renault Master you get the benefit of the maximum width of 1,380mm (single wheel) and the 1,270mm side loading opening. At the rear, there's the option of large autoclave doors opening 270 degrees. These features combine to allow your Master front-wheel drive the ability to transport 4 euro pallets, with your rear-wheel drive versions able to transport 5 euro pallets.

The New Master Premier Edition - Join the Elite



Presenting the new Master Premier Edition! Created to celebrate Renault's new football television partnership, this Special Edition Van is the cream of the crop when it comes to bringing it home. Its 16" black alloy wheels contribute to an enjoyable and comfortable ride, while its intelligent and innovative design allows the new Master Premier Edition to carry up to $13 \, \mathrm{m}^3$ of cargo, so you can carry all your goods with ease. With a rear view camera, R-Link Infotainment System and many more features fit as standard, the new Master Premier Edition will surely raise your standards when it comes to vans! So give others the Red card and win the league with the new Master Premier Edition.







DASHCAM WITH ADAS FEATURES INCLUDE:

- Equipped with Advanced Parking Mode
- Lane Departure Warning
- 3M Pixels Video Recording
- Built in G-Sensor
- Forward Collision Warning
- Departure Delay Warning



Cutting emissions and your costs: the New Master Van Z.E. – 100% Electric

Introducing the New Master Van Z.E. – ultra low running costs, zero emissions whilst driving and 124 miles (NEDC), giving real world of driving range of 74 miles in summer and 50 miles in winter. All that while maintaining the same dimensions of its diesel equivalents! The New Master Van Z.E. has an impressive load capacity of up to $13m^3$ and a payload that goes up to 1,128kg, plus all the extra benefits of owning an electric vehicle. Quiet road noise, no congestion charges* and low running costs from less than 6.5 per mile** prove that our New Master Z.E. will not only be a great purchase for your fleet but also for your pocket!

*emission based congestion charges in ULEZ's including London Congestion Charge as of Sept 2018. **Less than 6.5p per mile calculated by (a) electricity charges (e.on Go Online 1 Year v18) rates for payment via monthly Direct Debit as of Sept 2018) and (b) a full recharge of the 33kWh battery giving £5 full recharge cost divide by the real world summer range in miles.



Find the battery plan that's right for you!

Z.E. - Full purchase

To prevent you from the hassle of worrying about monthly plans, we provide you your Master Z.E. with batteries included.



No on-going monthly payments, just one simple payment.



No mileage limit.



Battery guarantee* of 5 years / 60,000 miles, whichever comes first, this includes the battery performance guarantee to at least 70% of its original capacity.



Roadside assistance, breakdown only.



Driving Range

With the latest technology used to develop our batteries, the Master Z.E. has an outstanding NEDC range of 124 miles with only one charge, ensuring you reach your destination with no worries! The real life estimates of 75 miles in summer and 50 miles in winter also give an insight of how powerful these batteries are, reducing your need to be constantly charging your vehicle and allowing you to enjoy the ride!

NEDC range*	Summer	Winter	Cost in Pence	Cost per full
(miles)	(+20°C)	(-5°C)	p/per mile [†]	recharge†
124	75	50	Less than 6.5p	Less than £5

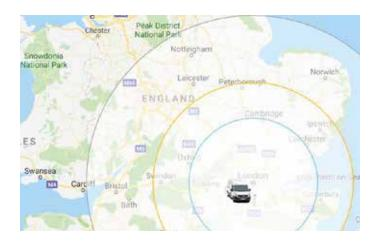
Top tip: Need an extra boost to get home? The Master gains 15 miles on just an hour of charge.

*What is the NEDC and why does real-life range differ so much from it?

The NEDC is a standardised European test procedure which can be used to compare fuel consumption of different models and manufacturers, as the tests put vehicles under the same conditions. In real life many factors such as your driving style, the type of journey, your speed and the climate affect how far your Master Z.E. will go. This is why we at Renault give you realistic summer and winter figures based on our testing of the vehicle, rather than just the theoretical driving range.

**Why is the range reduced in winter?

Like all batteries, those in Z.E. vehicles are less efficient in cold weather than at warmer ambient temperatures. This means that you can expect a reduction in the range of your Renault Z.E. in the winter. Also, in winter you are more likely to use the heating, which means the Master Z.E. consumes more energy.



Estimated range for the Master Z.E.

NEDC rangeSummer RangeWinter Range

Charging solutions – options that suit your needs!

We offer you several charging solutions to make sure your vehicle is always ready to go!

Type of charger	Where to use it	Power required	Charging times (0-100%)	
Home	Home / Office	2.3kW/10A	17 hours	Occasional slow charging.
(3-pin plug cable)*	Home / Office	3.3kW/14A	*Paguires additional purchase of a EVSE ca	
Wallbox /	Home / Office / On the go	3.7kW/14A	11 hours	Leaving the Master to charge overnight on a 3.7kW charger
Public charging point	Home / Office / On the go	7kW	6 hours	ensures that it will be ready for when you to begin your next day.
Dublic charging point	On the go	22kW	6 hours	A standard charging time of 6 hours means your vehicle is ready
Public charging point	On the go	43kW	6 hours to go when you are.	

Less than £5 full recharge cost, calculated by (a) electricity charges (e.on Go Online 1 Year v18) rates for payment via monthly Direct Debit as of Sept 2018) and (b) a full recharge of the 33kWh battery.

Charging Your New Master Z.E.

KEY

Driving Distance Charging Time

CHARGING AT HOME – couldn't be easier to charge your New Master Z.E. at home*, just park your van, plug it in and go inside. Multiple short journeys summer 54 miles miles miles miles miles 7 hours 9.30 am Drive 4.30 pm Finish customer job to work CHARGING AT WORK – there are a number of solutions to suit your business needs. 70 deliveries 30 mile route winter[†] 30 40 25 miles miles miles 9.00am Collect vehicle 12.00pm Return to work for lunch break and to reload from depot and start morning deliveries charge overnight and collections OUT ALL DAY - The New Master Z.E. can keep going all day, especially on high stop and start routes. 90 delivery locations route summer[†] with 700kg starting load 34 miles

8.00 am Get ready to start the days deliveries

5.30pm Drive back home/work to drop off your Master

^{*} subject to off street parking and wall-box suitability.

[†] Official consumption figures are produced for comparison purposes and are measured according to the European Regulation 692/2008 and may not reflect real life driving results. These figures are specific for a vehicle type and not for a single vehicle.

Real world range (actual) can vary as the efficiency of a vehicle is influenced by driving behaviour, weather and road conditions. The use of technical equipment for example air conditioning, can also effect the range. For further information, please visit the Vehicle Certification Agency web site www.vca.gov.uk. For more information on CO₃ banding and Company Van Tax Benefit in Kind go to www.renault.co.uk

BUSINESS





16" steel wheels with small wheel stylers





KALEIDO trim - Dark Grey

THE BASICS:

- Alarm (excluding Master Z.E.)
- ABS with EBD (Electronic Brake force Distribution)
- Deadlocking
- 80-litre fuel tank
- 22-litre AdBlue® tank
- Electric front windows
- ESC (Electronic Stability Control) with Grip Xtend, Hill Start Assist and Trailer Swing Assist

MAKING YOUR JOURNEY COMFORTABLE:

- 2 cup holders on centre console
- Driver's seat height adjustable, lumbar adjustment and armrest
- · Height adjustable steering wheel
- Passenger bench seat
- Overhead parcel shelf

WHAT YOUR VAN LOOKS LIKE:

- 16" steel wheels with small wheel stylers
- Rear doors unglazed 180°
- Door mirrors electric adjustment, heated
- Unglazed left side loading door

PROTECTING YOU AND YOUR LOAD:

- Full Steel bulkhead
- 3 point height-adjustable seatbelts with pretensioners
- Anchorage points 8 for SWB and 10 for MWB and LWB
- Spare wheel

KEEPING YOU CONNECTED:

- 2x15W DAB radio with, CD, Bluetooth® and USB connectivity**
- Eco mode function
- 12V power socket dashboard and centre console

GOING ELECTRIC:

- Side Z.E. charging socket
- Pre-heating function
- Z.E. Voice
- Engine speed limiter 62 mph
- Standard charging cable 32A (IEC 62196 -Type 2 Mennekes) 6m

CREW VAN ADDS:

- 2nd row of passenger seats
- Integrated storage nets and cup holders
- Left and right side loading doors glazed
- Bulkhead full steel with glazing

RWD ADDS:

- Rear step
- Side market lights (LWB or MWB with extended overhang only)
- Engine speed limiter of 56mph 4.5T versions only (to meet legal requirement)
- Digital tachograph and CAN interface unit

 4.5T version only
- Lane departure warning system 4.5T version only

BUSINESS+ (additional equipment to Business)





16" steel wheels with large wheel stylers





KALEIDO trim - Dark Grey

MAKING YOUR JOURNEY COMFORTABLE:

- Hands free key
- Clipboard holder (for A5 or larger notebook)
- Manual air conditioning and pollen filter
 Electric front windows driver's side one
- Electric front windows driver's side onetouch descending
- Dashboard storage compartment lid
- Pivoting seatback table with dual split under seat storage compartment

WHAT YOUR VAN LOOKS LIKE:

• 16" steel wheels with large wheel stylers

KEEPING YOU CONNECTED:

• 12V power socket in load area

PROTECTING YOU AND YOUR LOAD:

- Wide view mirror
- Rear parking sensors

RENAULT PRO+

PREMIER EDITION (additional equipment to Business+)





Black 16" Alloy Wheels



KALEIDO trim - Dark Grey



- Rear View Camera
- Front Facing DashCam with ADAS
- Front Fog Lights
- Automatic headlight and wipers
- Cruise Control
- R-Link Infotainment system, TomTom® navigation, MP3 Player and Bluetooth®
- Premier Edition Decals
- Metallic Paint
- Leather Steering Wheel
- Black 16" Alloy Wheels



Colours



MINERAL WHITE (1)
QNG



CARMEN RED (1) 719



ORANGE⁽¹⁾ 031



CARIBBEAN BLUE⁽¹⁾
423



PERSIAN BLUE (1) RNQ



LEMON YELLOW (1) 396



STAR GREY (2) KNH



TEMPEST (2) J47



PEARLESCENT BLACK (2) 676

(1) Non metallic paint (2) Metallic paint

	Mineral White QNG	Carmen Red 719	Orange 031	Caribbean Blue 423	Persian Blue RNQ	Lemon Yellow 396	Star Grey KNH	Tempest J47	Pearlescent Black 676
Business	•	•	•	•	•	•	0	0	0
Business +	•	•	•	•	•	•	0	0	0
Premier Edition	•	•	•	•	•	•	•	•	•

^{• =} Standard (therefore no cost) O = Optional It should be noted that printing limitations do not permit the subtle paintwork shades on these pages to be shown with absolute accuracy.

Wheels









16" STEEL WHEELS WITH SMALL 16" STEEL WHEELS WITH LARGE WHEEL STYLERS

WHEEL STYLERS

16" ALLOY WHEELS (FWD ONLY)

16" BLACK **ALLOY WHEELS**

16" steel wheels with small wheel stylers 16" steel wheels with large wheel stylers 16" alloy wheels (FWD only) 16" black alloy wheels

●= Standard (therefore no cost) O= Optional -= Not available

Business	Business+	Passenger	Premier Edition
•	-	•	-
0	•	0	-
0	0	0	-
-	-	-	•

Upholstery



KALEIDO TRIM - DARK GREY

Key information

For prices, please refer to the Renault Van Price Guide available at your local dealer and on www.renault.co.uk

MASTER PANEL VAN

VERSIONS	НР	CO ₂ (g/km) [†]	Combined fuel consumption (mpg)†	Load Volume (m³)	Payload^ (kg)
BUSINESS - SWB			•		
FWD SL28 dCi 110	110	204	36.2	8.0	907
FWD SL28 dCi 130	130	204	36.2	8.0	907
FWD SL28 dCi 170 Quickshift6	170	184	39.8	8.0	907
FWD SL35 dCi 130	130	204	36.2	8.0	1,607
FWD SM35 dCi 130	130	204	36.2	9.0	1,610
BUSINESS - MWB					
FWD MM33 dCi 110	110	204	36.2	10.8	1,329
FWD MM33 ENERGY dCi 110	110	194	37.7	10.8	1,329
FWD MM33 dCi 130	130	204	36.2	10.8	1,329
FWD MM33 ENERGY dCi 145	145	183	40.4	10.8	1,320
FWD MM35 dCi 110	110	204	36.2	10.8	1,529
FWD MM35 ENERGY dCi 110	110	194	37.7	10.8	1,529
FWD MM35 dCi 130	130	204	36.2	10.8	1,529
FWD MM35 ENERGY dCi 145	145	183	40.4	10.8	1,520
FWD MH35 dCi 130	130	204	36.2	12.3	1,488
FWD MH35 ENERGY dCi 145	145	183	40.4	12.3	1,479
RWD MML35 dCi 130	130	232	31.4	12.4	1,219
RWD MML35 ENERGY dCi 145	145	212	34.4	12.4	1,219
RWD MML35TW ENERGY dCi 145	145	222	32.8	12.4	1,158
BUSINESS - LWB					·
FWD LM35 dCi 110	110	207	35.8	13.0	1,485
FWD LM35 ENERGY dCi 110	110	197	37.2	13.0	1,485
FWD LM35 dCi 130	130	207	35.8	13.0	1,485
FWD LM35 ENERGY dCi 145	145	186	39.2	13.0	1,476
FWD LM35 dCi 170 Quickshift6	170	tbc	tbc	13.0	1,476
FWD LH35 dCi 130	130	207	35.8	14.8	1,445
FWD LH35 ENERGY dCi 145	145	186	39.2	14.8	1,436
FWD LH35 ENERGY dCi 170	170	189	38.7	14.8	1,436
FWD LH35 dCi 170 Quickshift6	170	tbc	tbc	14.8	1,436
RWD LML35 dCi 130	130	232	31.4	14.9	1,177
RWD LML35 ENERGY dCi 145	145	212	34.4	14.9	1,177
RWD LML35TW dCi 130	130	242	30.4	14.9	1,122
RWD LML35TW ENERGY dCi 145	145	222	32.8	14.9	1,122
RWD LML45TW ENERGY dCi 145	145	222	32.8	14.9	2,122
RWD LHL35 dCi 130	130	232	31.4	17.0	1,146
RWD LHL35 ENERGY dCi 145	145	212	34.4	17.0	1,146
RWD LHL35TW ENERGY dCi 145	145	222	32.8	17.0	1,080
RWD LHL45TW dCi 130	130	242	30.4	17.0	2,080
RWD LHL45TW ENERGY dCi 145	145	222	32.8	17.0	2,080

Key information

MASTER PANEL VAN

/ERSIONS	HP	CO ₂ (g/km) [†]	Combined fuel consumption (mpg) [†]	Load Volume (m ³)	Payload^ (kg)
BUSINESS+					
FWD SL28 ENERGY dCi 110	110	194	37.7	8.0	907
FWD SL28 dCi 130	130	204	36.2	8.0	907
FWD MM33 dCi 130	130	204	36.2	10.8	1,329
FWD MM33 ENERGY dCi 145	145	183	40.4	10.8	1,320
FWD MM35 dCi 130	130	204	36.2	10.8	1,529
FWD MM35 ENERGY dCi 145	145	183	40.4	10.8	1,524
FWD LM35 dCi 130	130	207	35.8	13.0	1,485
FWD LM35 ENERGY dCi 145	145	186	39.2	13.0	1,476
FWD LM35 ENERGY dCi 170	170	189	38.7	13.0	1,476
PREMIER EDITION					
WD MM35 dCi 130	130	204	36.2	10.8	1,529
FWD MM35 ENERGY dCi 145	145	183	40.4	10.8	1,524
FWD MM35 ENERGY dCi 170	170	186	39.2	10.8	1,524
FWD LM35 dCi 130	130	207	35.8	13.0	1,485
FWD LM35 ENERGY dCi 145	145	186	39.2	13.0	1,476
FWD LM35 ENERGY dCi 170	170	189	38.7	13.0	1,476

MASTER CREW VAN

VERSIONS	НР	CO ₂ (g/km) [†]	Combined fuel consumption (mpg)†	Load Volume (m³)	Payload^ (kg)
BUSINESS - 7 SEATS					
FWD MM35 dCi 130 Crew Van	130	207	35.8	6.9	1,370
FWD MM35 ENERGY dCi 145 Crew Van	145	186	39.2	6.9	1,370
FWD LM35 dCi 130 Crew Van	130	207	35.8	9.0	1,289
FWD LM35 ENERGY dCi 145 Crew Van	145	186	39.2	9.0	1,289
BUSINESS+ - 7 SEATS					
FWD MM35 dCi 130 Crew Van	130	207	35.8	6.9	1,370
FWD MM35 ENERGY dCi 145 Crew Van	145	186	39.2	6.9	1,370
FWD LM35 dCi 130 Crew Van	130	207	35.8	9.0	1,289
FWD LM35 ENERGY dCi 145 Crew Van	145	186	39.2	9.0	1,289

MASTER Z.E. PANEL VAN

VERSIONS	Power Unit Output (kW / bhp)	CO ₂ (g/km) [†]	Load Volume (m³)	Max Payload^ (kg)
BUSINESS - Battery Full Purchase				
SL31 i Z.E.	57 kW / 76hp	0	8.0	1,128
SM31 i Z.E.	57 kW / 76hp	0	9.0	1,100
MM31 i Z.E.	57 kW / 76hp	0	10.8	1,056
LM31 i Z.E.	57 kW / 76hp	0	13.0	975

APayload equals the Maximum Operating Mass (Gross Vehicle Mass or GVW) less the Kerb Mass. Kerb Mass is the weight of the complete vehicle including coolant, oil, a 90% full fuel tank, a 100% full AdBlue tank, spare wheel and jack, but excluding driver and crew. All Kerb Masses, and therefore Payloads quoted are subject to a 5% manufacturing tolerance and are based on the base level model. Any additional equipment added (options or accessories), or the selection of a higher trim level, could result in a higher Kerb Mass and a reduced Payload, and may increase CO₂ and decrease MPG figures. † Official fuel consumption figures are produced for comparison purposes and are measured according to the European Regulation 692/2008 and may not reflect real life driving results. These figures are specific for a vehicle type and not for a single vehicle. Real world fuel (actual) consumption can vary as the fuel efficiency of a vehicle is influenced by driving behaviour, weather and road conditions. The use of technical equipment for example air conditioning, can also effect the fuel consumption. For further information, please visit the Vehicle Certification Agency web site www.vca.gov.uk. For more information on CO₂ banding and Company Van Tax Benefit in Kind go to www.renault.co.uk

Equipment and options

	Business			FWD Busi	ness+	Premier Edition	RWD Business
	Panel	Panel Z.E.	Crew	Panel	Crew	Panel	Panel
THE BASICS							
fudflaps (front and rear)	0	0	0	0	0	0	0
ear step	0	-	0	0	0	0	•
ir suspension (1)	0		0	0	0	0	<u> </u>
lattery interface	0		0	0	0	0	0
ower take off - engine (2)(3)	0	-	0	-	-		0
AN interface unit	0		0	0	0	0	0
uel tank - 105 litres	0		0	0	0	0	0
sirbag - front passenger ⁽⁴⁾	0	0	0	-	-	-	0
Engine speed limiter	0		0	0	0	0	0
56mph/90kmh OR 62mph/100kmh OR 68mph/110kmh OR 81mph/130kmh) (5)			0				
(ey - 3 button key	0	0	0	-	-	-	0
ey - additional (third) key	0	0	0	0	0	0	0
AAVING VOLID IOLIDNEV COMEODTARI E							
MAKING YOUR JOURNEY COMFORTABLE							
cruise control with speed limiter	0	0	0	0	0	•	0
Oriver's seat - fully adjustable suspension type (6)	0	0	0	0	0	0	0
'assenger's seat - height-adjustable single seat with armrest	0	0	0	0	0	0	0
Passenger's seat - height-adjustable with lumbar adjustment single seat	0	0	0	0	0	0	0
Pivoting seatback table with dual split underseat storage compartment ⁽⁶⁾	0	0	0	•	•	•	0
Electric front windows (driver's side 'one touch' descending)	0	0	0	•	•	•	0
Manual air conditioning with pollen filter (7)	0	0	0	•	•	•	0
oading pack (5)(8)							
ight side loading door - unglazed, Key - 3 button key, Rear doors - unglazed, 270°, Key - additional hird) key, Ply lining - floor with resin coating	0	-	0	0	0	0	0
Driving pack	0		0	_	_	_	0
ruise control with speed limiter, Air conditioning with pollen filter, One touch electric front windows							
:xecutive pack :ruise control with speed limiter, Air conditioning with pollen filter, Front fog lights, Pivoting :eatback table with dual split underseat storage compartment	0	-	0	-	-	-	0
WHAT YOUR VAN LOOKS LIKE							
All-weather tyres (9)	0		0	0	0	0	0
1etallic paint	0	0	0	0	0	•	0
ow bar	0	-	0	0	0	0	0
Style pack	0	_	0	0	0	•	-
6" alloy wheels, Front fog lights							
PROTECTING YOU AND YOUR LOAD							
Resin coated plywood floor	0	0	0	0	0	0	0
iulkhead - full steel with glazing	0	-	-	0	-	-	0
Rear parking sensors	0	0	0	•	•	•	0
Rear parking camera	0	0	0		<u>-</u>	•	0
Rear parking carriera	0	0	0	0	0	•	0
yre Pressure Monitoring System ⁽¹²⁾		-					-
	0		0	0	0	0	
ower Traction (14)	0		-	0	-	-	-
x4 ⁽¹⁵⁾	-	-	-	-	-	<u> </u>	0
EEPING YOU CONNECTED ediaNav multimedia system: 7" touchscreen, Navteq® navigation, FM/AM/DAB tuner, 2x20W beakers, Bluetooth® hands-free calls, USB and AUX sockets (10)(11)	0		0	0	0	0	0
enault R-Link multimedia system: 7" touchscreen, TomTom® LIVE navigation, FM/AM/DAB tuner nd CD player, 2x20W speakers. Bluetooth® audio streaming and hands-free calls.	0	0	0	0	0	•	0
ISB and AUX sockets, voice control, vehicle applications (10)							
ive Traffic Information (13)	0	0	0	0	0	0	0
OING ELECTRIC							
VSE Cable for 10 amp charging using domestic 3-pin plug	-	0	-	-	-		-
ype 2 Mennekes charging cable 32A (IEC - 629196) 6m 4v Z.E. Connect - 3 year renewal subscription (16(17)	-	O	-	<u>-</u>	-	-	-

^{• =} Standard (therefore no cost) o = Optional - = Not available

⁽¹⁾ Not available on SL28 versions (2) On FWD 110 and 130 versions, not available with climate control or manual air conditioning, on RWD and FWD 145 and 165 versions must be taken with climate control or manual air conditioning (3) Must be taken with battery interface (4) Not available on A5T versions (6) Not available with front lateral curtain airbag (7) Manual air conditioning and climate control are not available together (8) Not available on SWB versions (9) Not available with Alloy Wheels. Not available on SL28 versions (10) For list of compatibile Bluetooth devices visit https://www.renault.co.uk/services/multimedia/bluetooth-compatibility.html (11) Not available with clipboard holder (12) Not available on LWB (13) Must be taken with MediaNav. (14) Not available on ZE., Quickshift or High Roof versions nor on with Air Suspension. (15) Must be ordered with a locking differential and is not available with MediaNav, Lane Departure Warning, Automatic High-Low Beam or 4.5T versions. Due to the weight of the 4x4 system selecting this option will reduce your payload. (16) Must be taken with Relink navigation system. (17) One years free sysvscription as standard on all ZE. vehicles.

Doors, Windows and Bulkheads

	PANEL	CREW
DOORS, WINDOWS & BULKHEADS		
Right side loading door - unglazed	0	-
Glazing for side loading doors / right hand panel - non-opening windows	0	•
Opening windows in glazed side loading doors (1)	0	0
Rear doors - glazed, 180°	0	0
Rear doors - unglazed, 270° (2)	0	0
Heated Rear Window	0	0
Glazing pack - Left side loading door - glazed with non opening window, Right side panel - glazed with non opening window, Rear doors - glazed, 180°, Left and right quarter panels - glazed	0	-

• = Standard (therefore no cost) o = Optional -= Not available

(1) Must be taken with glazed sides (2) Not available on SWB versions



Master Conversions

Renault can offer you a comprehensive range of factory converted products, available for you to order directly from our dealer network as a 'one-stop-shop'. If our factory products are not quite what you're looking for, we've also got a range of chassis and platform cabs that can be converted to meet your exact needs! All our converted vehicles come with our full manufacturers warranty (3 years/100,000 miles).



Our Accredited Converters compliment our factory products by offering you a range of bespoke solutions to meet your specific needs. A full list of the Accredited Converters we work with can be found at www.conversions.renault.co.uk

We assess the technical and quality processes of all our accredited converters and provide them with specialist support and backup to ensure the quality of you conversion meets the standards expected by Renault as well as any legal and technical requirements. Regular assessments and quality training is provided by Renault to the converters to ensure these high standards are maintained.

We at Renault take responsibility for the base vehicle, and the converter is responsible for all aspects of the conversion. In most cases the conversion will match our warranty*. For further assistance contact the Converter Hotline on 0800 040 7343 or email converterhotline@Renault.co.uk





Platform cab



- Alarm (Excluding Master Z.E.)
- ABS with EBD (Electronic Brake force Distribution)
- Deadlocking
- 80-litre fuel tank
- 22-litre AdBlue tank
- Electric front windows
- ESC (Electronic Stability Control) with Grip Xtend, Hill Start Assist and Trailer Swing Assist

MAKING YOUR JOURNEY COMFORTABLE:

- 2 cup holders on centre console
- Driver's seat height adjustable, lumbar adjustment and armrest
- Height adjustable steering wheel
- Passenger bench seat
- · Overhead parcel shelf

WHAT YOUR VAN LOOKS LIKE:

- 16" steel wheels with small wheel stylers
- Side market lights wiring (on LL, MLL and LLL versions only)
- Door mirrors electric adjustment and heated

KEEPING YOU CONNECTED:

 2x15W DAB radio with, CD, Bluetooth and USB connectivity**

PROTECTING YOU AND YOUR LOAD:

- Full steel bulkhead glazed unglazed on Platform Cab and Luton Loloader
- Spare wheel

GOING ELECTRIC:

- Side Z.E. charging socket
- Pre-heating function
- Z.E. Voice
- Engine speed limiter 62 mph
- Standard charging cable 32A (IEC 62196 -Type 2 Mennekes) 6m



Dropside flatbed



Chassis cab

DOUBLE CAB ADDS:

- 2nd row of 4 passenger seats
- Glazed left and right rear lateral doors
- Single passenger seat on Twin Rear Wheel, Tipper and Dropsides only**

RWD ADDS:

- Engine speed limiter of 56mph 4.5T versions only (to meet legal requirement)
- Digital tachograph and CAN interface unit

 4.5T version only

TIPPER ADDS:

- Rear tipping 'Scattolini' body (45 degrees)
- Hot-galvanised steel loading deck 2mm thick
- Aluminium side and rear panels 400m high
- Aluminium cab protecting grid with ladder/long object rack

DROPSIDE ADDS:

- Hot-galvanised steel front side panel and platform
- · Anti-slip wooden floor
- 6 to 8 anchorage points (depending on versions)
- Folding and removable aluminium side and rear panels – 400mm high
- Foldaway step on rear side panel
- Aluminium cab protecting grid with ladder/long object rack

BOX VAN ADDS:

- Polyester walls with aluminium reinforcement – 4mm thick
- 15mm thick floor
- Clear glass fibre roof
- Interior fitting with 3 protective pads/ 2 lashing rails
- Rear doors roller shutter

 $[\]hbox{``For compatible devices, please refer to www.} Renault.co.uk/services/multimedia/bletooth-compatibility$

^{**}Passenger bench not available

Key information

For prices, please refer to the Renault Van Price Guide available at your local dealer and on www.renault.co.uk

MASTER CONVERSIONS: ALL BUSINESS SPECIFICATION

VERSIONS	HP	CO ₂ (g/km) [†]	Combined fuel consumption (mpg) [†]	Load Volume (m³)	Payload^ (kg)
CHASSIS CAB SINGLE CAB			•		
FWD ML35 dCi 110	110	212	34.5	=	1,791
FWD ML35 dCi 130	130	212	34.5	=	1,791
FWD ML35 ENERGY dCi 145	145	192	38.2	-	1,782
RWD ML35 dCi 130	130	232	31.4	=	1,647
RWD ML35TW dCi 130	130	242	30.4	-	1,480
RWD MLL35TW ENERGY dCi 145	145	222	32.8	-	1,472
RWD MLL45TW ENERGY dCi 145	145	222	32.8	-	2,480
FWD LL35 dCi 110	110	212	34.5	=	1,765
FWD LL35 dCi 130	130	212	34.5	-	1,765
FWD LL35 ENERGY dCi 145	145	192	38.2	-	1,756
RWD LL35 dCi 130	130	232	31.4	-	1,596
RWD LLL35TW ENERGY dCi 145	145	222	32.8	-	1,442
RWD LLL45TW ENERGY dCi 145	145	222	32.8	-	2,442
CHASSIS CAB DOUBLE CAB					
FWD ML35 ENERGY dCi 145	145	192	38.2	-	1,576
RWD MLL35TW ENERGY dCi 145	145	222	32.8	-	1,292
FWD LL35 ENERGY dCi 145	145	192	38.2	-	1,532
RWD LLL35TW ENERGY dCi 145	145	222	32.8	=	1,223
PLATFORM CAB					
FWD ML35 dCi 130	130	207	35.8	-	1,878
FWD LL35 dCi 130	130	207	35.8	-	1,856
FWD LL35 ENERGY dCi 145	145	192	38.2	-	1,847
FWD LL35 ENERGY dCi 170	170	194	37.7	-	1,847
FWD LL35 dCi 170 Quickshift6	170	TBC	TBC	-	1,847
DROPSIDE SINGLE CAB					
FWD ML35 dCi 130	130	TBC	TBC	-	1,419
FWD ML35 ENERGY dCi 145	145	TBC	TBC	-	1,410
RWD ML35 ENERGY dCi 145	145	TBC	TBC	-	1,275
RWD ML35TW ENERGY dCi 145	145	TBC	TBC	=	1,107
FWD LL35 dCi 130	130	TBC	TBC	-	1,348
FWD LL35 ENERGY dCi 145	145	TBC	TBC	-	1,339
RWD LL35 ENERGY dCi 145	145	TBC	TBC	-	1,179
RWD LLL35TW dCi 130	130	TBC	TBC	-	985
RWD LLL35TW ENERGY dCi 145	145	TBC	TBC	-	985
DROPSIDE DOUBLE CAB					
FWD LL35 dCi 130	130	TBC	TBC	-	1,189
FWD LL35 ENERGY dCi 145	145	TBC	TBC	-	1,180
RWD LL35 dCi 130	130	TBC	TBC	-	1,026
RWD LL35 ENERGY dCi 145	145	TBC	TBC	-	1,026

Key information

MASTER CONVERSIONS: ALL BUSINESS SPECIFICATION

VERSIONS	HP	CO ₂ (g/km) [†]	Combined fuel consumption (mpg)†	Load Volume (m³)	Payload^ (kg)
TIPPER SINGLE CAB					
FWD ML35 dCi 130	130	210	35.8	=	1,241
RWD ML35 dCi 130	130	232	31.4	-	1,107
RWD ML35TW dCi 130	130	242	30.4	=	951
RWD MLL35TW dCi 130 Eu6 (inc Tool Box)	130	242	30.4	-	846
TIPPER DOUBLE CAB					
RWD LL35 dCi 130	130	232	31.4	-	888
RWD MLL35TW dCi 130	130	242	30.4	-	826
LUTON LOLOADER					
FWD LL35 dCi 130	130	TBC	TBC	19.0	1,351
FWD LL35 ENERGY dCi 145	145	TBC	TBC	19.0	1,342
FWD LL35 dCi 170 Quickshift6	170	TBC	TBC	19.0	1,342
BOX VAN					
20M³ FWD LL35 ENERGY dCi 145	145	189	38.7	20.0	1,175
20M ³ RWD LL35 dCi 130	130	232	31.4	20.0	1,015
22M³ RWD LLL35TW dCi 130	130	242	30.4	22.0	815

MASTER Z.E. PLATFORM CAB

VERSIONS	Power Unit Output (kW / bhp)	CO ₂ (g/km) [†]	Load Volume (m³)	Max Payload^ (kg)
BUSINESS - Battery Full Purchase				·
ML31 i Z.E.	57 kW / 76hp	0	-	1,377
LL31 i Z.E.	57 kW / 76hp	0	-	1,355

APayload equals the Maximum Operating Mass (Gross Vehicle Mass or GVW) less the Kerb Mass. Kerb Mass is the weight of the complete vehicle including coolant, oil, a 90% full fuel tank, a 100% full AdBlue® tank, spare wheel and jack, but excluding driver and crew. All Kerb Masses, and therefore Payloads quoted are subject to a 5% manufacturing tolerance and are based on the base level model. Any additional equipment added (options or accessories), or the selection of a higher trim level, could result in a higher Kerb Mass and a reduced Payload, and may increase CO₂ and decrease MPG figures. † Official fuel consumption figures are produced for comparison purposes and are measured according to the European Regulation 692/2008 and may not reflect real the fiving results. These figures are specific for a vehicle type and not for a single vehicle. Real world fuel (actual) consumption can vary as the fuel efficiency of a vehicle is influenced by driving revalue, weather and road conditions. The use of technical equipment for example air conditioning, can also effect the fuel consumption. For further information, please visit the Vehicle Certification Agency web site www.ca.gov.uk. For more information on CO: banding and Company Van Tax Benefit in Kind go to www.renault.co.uk

Equipment and options

THE BASICS		Luton LoLoader	Tipper Double Cab	Single ab		Double	Dropside Dou Cab	Dropside Single Cab		pside Single Dro Cab	Single b	Platform Ca	Double ab	Chassis Ca	assis le Cab		
Air supprenion(**) For y-additional thirdy key	FWD R	FWD		RWD	FWD	RWD	FWD	RWD	FWD	Z.E.	FWD	RWD	FWD	RWD	FWD		
Alf suspension file (%) - 0 - 0 - 0 - 0 - 0 - 0 - 0 - 0 - 0 -																THE BASICS	
Key- additional third key	0	0	-	-	0	-	0	-		-	0	-	0	-	0		
Battery Interface	0		0	0		0		0		0		0		0			
CAN interface unit	0	0	•				•						0		0		
Power take off -engine, and manual air conditioning with pollen filter 0	0	0	0	0	0	0	0	0	0	-	0	0	0	0	0	CAN interface unit	
with pollen filter (a)	-	-	-	-	0	-	0	-	-	-	-	-	-	-	-	Power take off - engine	
ditioning with pollen filter ''	-	-	0	0	0	0	-	0	0	-	-	0	-	0	-		
Increase to 3,500 kg Diskins	0	0	-	-	-	-	-	-	-	-	0	-	0	-	0		
Engine speed limiter (S6mph/10kmh) o	-	-	0	0	-	0	-	0	-	-	-	0	-	0	-		
MAKING YOUR JOURNEY COMFORTABLE	0	0	0	0	0	0	0	0	0	-	0	0	0	0	0		
Cruise control with speed limiter 0	0	0	0	0	0	0	0	0	0	-	0	0	0	0	0		
Cruise control with speed limiter															Ξ	MAKING YOUR JOURNEY COMFORTABLE	
Pivoting seatback table with dual split underseat	0	0	0	0	0	0	0	0	0	0	0	0	0	0			
Driving pack Manual air conditioning with pollen filter, Electric front windows - driver's side one-touch descending. Cruise control with speed limiter See Free Free Free Free Free Free Free	0	0	-	0	0	0	0	0	0	0	0	0	0	0	0	Pivoting seatback table with dual split underseat	
Manual air conditioning with pollen filter, Electric front windows - driver's side one-touch descending, Cruise control with speed limiter WHATY YOUR VAN LOOKS LIKE Metallic paint ® 0 0 0 0 0 0 0 0 0 0 0 0 0 0 0 0 0 0	0	0	0	0	0	0	0	0	0	-	0	0	0	0	0	Manual air conditioning with pollen filter (7)	
WHAT YOUR VAN LOOKS LIKE Metallic paint (®) 0	0	0	0	0	0	0	0	0	0	-	0	0	0	0	0	Manual air conditioning with pollen filter, Electric front windows - driver's side one-touch descending, Cruise	
Tow Bar (9)																WHAT YOUR VAN LOOKS LIKE	
Extended door mirror arms 10 0 0 0 0 0 0 0 0	0	0	0	0	0	0	0	0	0	0	0	0	0	0	0		
PROTECTING YOU AND YOUR LOAD Airbag - front passenger	0	0	-	0	0	0	0	0	0	-	0	0	0	0	0	Tow Bar ⁽⁹⁾	
Airbag - front passenger	•	0	0	0	0	0	0	0	0	0	0	0	0	0	0	Extended door mirror arms (10)	
Airbag - front passenger																PROTECTING YOU AND YOUR LOAD	
Power Traction (15)	0	0	0	0	0	0	0	0	0	0	0	0	0	0	0		
4X4 ⁽¹⁶⁾ - 0 - 0 0 - 0 - 0 - 0 - 0 - 0 - 0	0	0	0	0	0	0	0	0	0	0	0	0	0	0	0	Wide view mirror	
KEEPING YOU CONNECTED MediaNav multimedia system: 7" touchscreen, Navteq navigation, FM/AM/DAB tuner, 2x20W speakers, Bluetooth® hands-free calls, USB and AUX sockets(11) Renault R-Link multimedia system: 7" touchscreen, TomTom® LIVE navigation, FM/AM/DAB tuner and CD player, 2x20W speakers, Bluetooth® hands-free calls, USB and AUX sockets, voice control, vehicle applications (11)	0	-	-	-	0	-	0	-	0	-	-	-	0	-	0	Power Traction ⁽¹⁵⁾	
MediaNav multimedia system: 7" touchscreen, Navteq navigation, FM/AM/DAB tuner, 2x20W speakers, Bluetooth® hands-free calls, USB and AUX sockets(11) Renault R-Link multimedia system: 7" touchscreen, TomTom® LIVE navigation, FM/AM/DAB tuner and CD player, 2x20W speakers, Bluetooth® hands-free o o o o o o o o o o o o o o o o o o	-	-	-	-	-	0	-	0	-	-	-	-	-	0	-	4X4 ⁽¹⁶⁾	
MediaNav multimedia system: 7" touchscreen, Navteq navigation, FM/AM/DAB tuner, 2x20W speakers, Bluetooth® hands-free calls, USB and AUX sockets(11) Renault R-Link multimedia system: 7" touchscreen, TomTom® LIVE navigation, FM/AM/DAB tuner and CD player, 2x20W speakers, Bluetooth® hands-free ooooooooooooooooooooooooooooooooooo																KEEPING YOU CONNECTED	
TomTom® LIVE navigation, FM/AM/DAB tuner and CD player, 2x20W speakers, Bluetooth® hands-free o o o o o o o o o o o o o o o o o o	0	0	0	0	0	0	0	0	0	-	0	0	0	0	0	MediaNav multimedia system: 7" touchscreen, Navteq navigation, FM/AM/DAB tuner, 2x20W speakers, Bluetooth® hands-free calls, USB and AUX	
Live Traffic Information (12) 0 0 0 0 - 0 0 0 0 0 0 0	0	0	0	0	0	0	0	0	0	0	0	0	0	0	0	Renault R-Link multimedia system: 7" touchscreen, TomTom® LIVE navigation, FM/AM/DAB tuner and CD player, 2x20W speakers, Bluetooth® hands-free calls, USB and AUX sockets, voice control, vehicle	
	0	0	0	0	0	0	0	0	0	-	0	0	0	0	0	Live Traffic Information (12)	
GOING ELECTRIC																	
EVSE Cable for 10 amp charging using	-	-	-	-	-	-	-	-	-	0	-	-	-	-	-	domestic 3-pin plug	
Type 2 Mennekes charging cable 32A	-	-	-	-	-	-	-	-	-	0	-	-	-	-	-	(IEC - 629196) 6m	
My Z.E. Connect - O	-	-	-	-	-	-	-	-	-	0	-	-	-	-	-		

^{•=} Standard (therefore no cost) o= Optional -= Not available

(1) Not available on RWD (2) Not available on Quickshift6 versions (3) Only available on Twin RWD Versions (4) Not available on 4.5T versions and the digital tachograph needs to be calibrated by the dealership on hand-over (6) Cannot be taken with Front lateral curtain airbag (7) Manual air conditioning and Climate control are not available together (8) On the Box Van and Luton Loloader versions, only the base chassis is painted. The box will remain white. If your box is required to be painted, please contact your local dealer to get a quote. (9) Not available on 22m3 Box vans (10) Requires 16W integrated door mirror mounted side repeater lamps (11) For 15 of compatible Bluetooth devices visit https://www.renault.co.uk/services/multimedia/bluetooth-compatibility.html (13) Can only be ordered with R-link (14) One years free subscription as standard on all Z.E. vehicles (15) Not available on 3.5T Chassis Cab Single Cab, Dropside Double Cab & Panel Vans. Must be ordered with a locking differential and is not available with MediaNay, Lane Departure Warning, Automatic High-Low Beam or 4.5T versions. Due to the weight of the 4x4 system selecting this option will reduce your payload.





Master Passenger Vehicles

Our 17 seat Master Minibus is widely recognised as one of the most stylish and well-finished minibuses in the UK market. Whether you're transporting big groups or for private hire, we have tailored features to suit your needs. Our minibus is also currently one of the best in terms of ownership costs, giving you an extra advantage and reducing your running costs.

With our auto engaging electric step, Bluetooth®, lane departure warning and high low beam as standard, your minibus is one of the best equipped in the UK market. It is also M2 European Whole Vehicle Type Approved (ECWVTA 2001/85/EC107) to offer you and the operator peace of mind. Your seats are M1 homologated so you have a car level of safety and security as you transport your most precious cargo – people!







Standard features

STANDARD













FUNAIA trim - Blue/Orange

17 SEAT MINIBUS

THE BASICS:

- ESC (Electronic Stability Control) with Grip Xtend, Hill Start Assist and Trailer Swing Assist
- · Electronic immobiliser
- ABS with EBD (Electronic Brake force Distribution)
- AEBS Active Emergency Braking System
- Alarm pre-wiring
- 80-litre fuel tank
- 22-litre AdBlue tank
- Electric front windows

WHAT YOUR VAN LOOKS LIKE:

- 16" steel wheels with small wheel stylers
- · Side market lights
- Door mirrors electric adjustment and heated
- Glazed left side loading door
- Left and right side quarter panels glazed with non opening windows
- Read doors glazed and 180 degrees

MAKING YOUR JOURNEY COMFORTABLE:

- 2 cup holders on centre console
- Driver's seat height adjustable, lumbar adjustment and armrest
- · Height adjustable steering wheel
- Access rail
- Central overhead lighting
- · Gangway lighting
- Individual spotlights
- Overhead storage rack above seats

PROTECTING YOU AND YOUR LOAD:

- Seatbelts 3 point height-adjustable seatbelts with pretensioners (front only)
- Digital tachograph
- Engine speed limiter 62mph/100kmh (to meet legal requirement)
- 1 first aid kit
- 2 x 2kg foam and water fire extinguishers
- Tyre repair system (ilo spare wheel)
- Lane departure warning
- Automatic high low beam and front fog lights

KEEPING YOU CONNECTED:

- DAB radio with, CD, Bluetooth® and USB connectivity**
- 12V power socket on D-Pillar

SAFETY AND SECURITY:

Deadlocking

INTERIOR:

- Rear anchorage points
- · No bulkhead or rear seats
- Kaleido upholstery dark grey (Standard on TRABUS)

EXTERIOR:

• Side Marker Lights - LWB only

Features









(a) Rear light operation (optional)

(b) Rear air conditioning operation (optional)

Individual air vents and LED spotlights (optional)

R-Link (optional)

Funaia upholstery standard on Minibus







Overhead parcel shelf above driver cabin



Overhead storage rack above rear seats

Key information

For prices, please refer to the Renault Van Price Guide available at your local dealer and on www.renault.co.uk

VERSIONS: ALL BUSINESS SPECIFICATION	НР	CO ₂ (g/km) [†]	Combined fuel consumption (mpg) †	
17 SEAT MINIBUS				
FWD LM39 ENERGY dCi 145	145	240	26.9	
FWD LM39 ENERGY dCi 165	165	240	26.9	
TRABUS GLAZED PANEL VAN				
FWD MM39 ENERGY dCi 145 Trabus	145	240	26.9	
FWD MM39 ENERGY dCi 165 Trabus	165	240	26.9	
FWD LM39 ENERGY dCi 145 Trabus	145	240	26.9	
FWD LM39 ENERGY dCi 165 Trabus	165	240	26.9	

[†] Official fuel consumption figures are produced for comparison purposes and are measured according to the European Regulation 692/2008 and may not reflect real life driving results. These figures are specific for a vehicle type and not for a single vehicle. Real world fuel (actual) consumption can vary as the fuel efficiency of a vehicle is influenced by driving behaviour, weather and road conditions. The use of technical equipment for example air conditioning, can also effect the fuel consumption. For further information, please visit the Vehicle Certification Agency web site www.vca.gov.uk. For more information on CO₂ banding and Company Van Tax Benefit in Kind go to www.renault.co.uk



Equipment and options

	17 Seat Minibus	Trabus
THE BASICS		
Airbag - front passenger ⁽¹⁾	0	O
Driver controlled rear door locks	0	-
Engine speed limiter (56mph/90kmh OR 62mph/100kmh OR 68mph/110kmh)	-	0
Key - additional (third) key	0	O
Key - 2 button hands free key	0	0
Removable seats - Last row	0	-
MAKING YOUR JOURNEY COMFORTABLE		
Cruise control with speed limiter	0	0
Pivoting seatback table with dual split underseat storage compartment	•	0
Heated rear window	0	0
Manual air conditioning with pollen filter - cabin and passenger area and mudflaps (rear and front) (2)	0	-
Manual air conditioning with pollen filter ⁽³⁾	-	0
WHAT YOUR VAN LOOKS LIKE		
Metallic paint	0	0
Wheel stylers - large	0	0
Mudflaps (front and rear)	0	0
Tow bar	-	0
Left side loading door - glazed with opening windows and right side panel - glazed with opening window (no right door)	-	0
Left and right quarter panels - glazed with opening windows	•	0
Minibus blinds	0	-
PROTECTING YOU AND YOUR PASSENGERS		
Rear parking sensors	0	0
Tyre Pressure Monitor	0	0
Rear view mirror	0	-
Wide View Mirror	0	0
KEEPING YOU CONNECTED		
12V power point in load area	•	0
MediaNav multimedia system: 7" touchscreen, Navteq navigation, FM/AM/DAB tuner, 2x20W speakers, Bluetooth® hands-free calls, USB and AUX sockets ^(d)	0	0
Renault R-Link multimedia system: 7" touchscreen, TomTom® LIVE navigation, FM/AM/DAB tuner and CD player, 2x20W speakers, Bluetooth® hands-free calls, USB and AUX sockets, voice control, vehicle applications (4)	0	0
Live Traffic Information ⁽⁵⁾	0	0

^{• =} Standard (therefore no cost) o = Optional - = Not available

(1) Cannot be ordered with Clipboard holder (2) Cannot be ordered with Battery interface, Clipboard holder, Conversion interface box, Power take off (3) Cannot be ordered with Power take off (4) For list of compatible Bluetooth devices visit https://www.cdn.renault.com/content/dam/Renault/master/Services/multimedia/compatibilite-bluetooth/liste-compatibilite-bluetooth-r-link.pdf (5) Requires Renault R-Link or MediaNav

Accessories







Universal Coupling

'Pintle Hook' with ball

Standard Ball

Rear Protective Windows Grilles Window protection grilles designed specifically for your Master. Protects goods being transported whilst maintaining a clear rear view.


A range of Renault tow bars offers excellent durability and syncs perfectly with the ESC system to activate Trailer Swing Assist. (Fitted with a 7-pin plug as standard, adaptors are available).





Aluminium Roof Rack

Specially designed for the Master, the aluminium roof rack is equipped with a rear sliding roller to aid loading. The maximum load is 149 kg.









tear with a set of genuine Renault mats. Available in carpet or rubber to suit your lifestyle, Renault mats are made to measure for your vehicle.



Ply Lining Protect the interior of your Master with our hardwearing, bespoke ply lining. The price includes fitting by Renault.



The galvanised steel ladder and walkway facilitate loading onto the rack.

Accessory Range

OPTIONS

OPTIONS
CHEVRONS
Master 60 Full Rear Chevron (Medium Roof)
MR Full Rear Chevron (Medium Roof)
Mr Without Window (Medium Roof)
Window only
Window shift Lower half height
Lower Halm Register 1/4 height 2 1/4 height
PROTECTION
Technology Pack - Reversing camera and Alarm
Technology rate - reversing camera and Mahmi. Ply lining - Master SWB.
Ply lining - Master MWB
Ply lining - Master MWB crew van
Ply lining - Master LWB
Ply lining - Master LWB crew van
Fly IIIIII G - Master LwB crew van
Rear body Coloured Parking Sensors
Textile mats
Rubber mats Province the state of the state
Rear protective window grills
Reversing camera and screen
Heavy Duty seat covers in black, front seats
TRANSPORT & TOWING
Loading Pack L2H2
Loading Pack L3H2
Loading Pack L4H2
Aluminium Walkway - L2
Aluminium Walkway - L3
Aluminium Walkway - L4
Transversal roof bars Towing Pack- Tow Bar + Single loom
Towing Pack FWD The first Paul Paul Paul
Towing Pack RWD Towing Pack RWD Twin Wheels
READY 4 WORK
Master (FWD, SWB) – Offside standard racking with safety floor
Master (FWD, SWB) – Basic racking on both sides with safety floor
Priester (I. WD, SWD) = basic facking off both sides with safety nool. SAFETY SAFETY
Master rear step
Master rear step with sensors
DeadLock Kit-Front Door
DeadLock Kit-Passenger Front Door
DeadLock Kit-Fasseriger Florit Door
Deadlock Kit-Passenger Sideloading Door
DeadLock Kit-Rear Door
Deathcut, interest both OBD Port Protector-Kit
Deadlock 4 Door Set-Driver, Passenger, Side Loading, Rear Bar
Deadlock 4 Door Set-Side Loading, Rear Bar Deadlock 2 Door Set-Side Loading, Rear Bar
Deathork 2 Door Set - Side Loading, Near Bar SlamLock 2 Door Set - Side Loading, Rear Bar
ProtektaPlate 4 Door Set-Driver, Passenger, Side Loading, Rear Bar
ProtektaPlate 2 Door Set-Side Loading, Rear Bar
ArmourShell 2 Door Standard Set- Side Loading, Rear Bar - Black
Catalytic converter protector FWD
Alarm - Thatcham Category 1
Asiant Triateriant Category T Kenwood Dashcam
i-Care
r Curc

Renault Pro+, the expert brand



Renault have been part of the LCV market for over a century and we pride ourselves on providing you with versatile and innovative solutions in both our products and services.

We have taken over a century's worth of experience in the LCV market along with learnings from our strong customer relationships and created Renault Pro+, an expert brand dedicated to both our loyal and new light commercial vehicle customers alike. Encompassing our award winning products, services and commitments, Renault Pro+ builds on a strong foundation to inspire further creative innovations. This allows us to offer our customers a tailored approach including bespoke solutions to suit all their needs. Our customers deserve a high quality experience and as professionals we strive to understand each other.

Renault Services

3 Years Warranty

Your vehicle is covered by a warranty package for up to 3 years from date of first registration (unlimited mileage during the first 24 months, followed by a further 1 year limited to a total mileage of 100,000). Your Renault Dealer is able to repair or replace without charge, parts that are found to have a material or assembly defect that is recognised by Renault. The paintwork warranty runs for 3 years and the anti-corrosion warranty for 6 years.

For Warranty Terms and Conditions please visit www.renault.co.uk/warranty.

3 Years Renault Assistance

Should you need it, we'll provide emergency roadside repairs or tow you to the nearest Renault Dealer. This service is available 24 hours a day and is provided for 36 months from the date of first registration. Assistance is provided within the UK & Northern Ireland only at roadside, home and includes national recovery and onward travel. Assistance applies to mechanical or electrical defects which are covered by warranty.

For Renault Assistance Terms and Conditions please visit www.renault.co.uk/assistance.

Service Intervals

18,000 miles / 2 years: Master 17 seat minibus 25,000 miles / 2 years: Master all other engines and versions

Renault Network Services

No-one is better placed than Renault to maintain, fit and repair your Renault, fast. The Renault Minute (maintenance and repair with no appointment necessary) and Renault Rapide Bodycare (bumper scuffs, dings and dents, windscreen, stone chips and interior repairs...) services deliver the highest level of repair and maintenance and offer a full year's guarantee on original Renault parts. Don't forget to have a look at our wide range of additional equipment and accessories!

Renault iCare

Is an innovative Service, Maintenance & Repair product that supplies Business customers with a fully supported, managed hassle free service and maintenance package.

Renault iCare is a "Pay-As-You-Go" product that insures your vehicle is maintained by Renault technical experts when work is required.

iCare provides the following benefits:

- Full Service, Maintenance & Repair cover in the Renault Dealer Network
- Tyres can be included within the contract at an additional fixed cost
- Ancillary equipment can also be included (at an additional fixed monthly cost)
- Excludes: Damage/Neglect/Abuse/Glass & Bulbs
- A fixed, pre agreed pence per mile rate
- No excess mileage charges at the end of the contract
- No pooled mileage administration
- · Minimalise downtime

For more information and to obtain a quote based on your requirements, please speak to your local Renault Business dealer or visit www.renault.co.uk/icare

Customer Relations

Renault knows the value of communicating with its customers and we have established effective ways to keep in touch with you. If, after speaking to your local Renault dealership, you are not completely satisfied, please contact the Renault UK Customer Relations Department on 0344 3350000† (Mon-Fri 9.00am to 5.30pm, except Weds 10.00am to 5.30pm. Closed on Bank Holidays). You can also visit our website www.renault.co.uk or write to us at: Renault UK Ltd, The Rivers Office Park, Denham Way, Maple Cross, Rickmansworth, Hertfordshire, WD3 9YS.

Finance options*

There are numerous ways that you can finance your new vehicle with Renault. Whether you are a fleet or a private buyer, Renault Finance allows you to tailor your payment plan to your needs and circumstances.



Continue the Renault Master experience at **www.renault.co.uk/vans**





Although every effort has been made to ensure that the information contained within this brochure is as accurate and up to date as possible, Renault U.K. reserves the right to modify its models without notice, including their characteristics, specifications, equipment and accessories. Brochures inevitably become out of date or inaccurate in some respects, in that such characteristics, specifications equipment, or accessories may be changed after the publication date given below and can differ from the descriptions given or the photos displayed. It is therefore necessary to check with your Renault Dealer before purchasing any product that the characteristics, specifications, equipment or accessories of the vehicle on order are as advertised. The colours that appear in this document may differ slightly from the actual paint and upholstery colours.

Renault recommends

